DACO SEMICONDUCTOR CO., LTD. GBU15ATHRU GBU15M

GLASS PASSIVATED SINGLE PHASE RECTIFIER

GBU

FEATURES

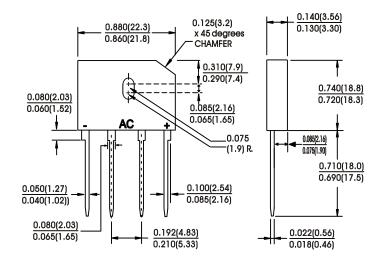
- Plastic package has Underwriters Laboratory Flammability Classification 94V-0
- High case dielectric strength of 1500 V_{RMS}
- Ideal for printed circuit boards
- Glass passivated chip junction
- High surge overload rating
- High temperature soldering guaranteed: 260 ℃/10 seconds 0.375" (9.5mm) lead Length

MECHANICAL DATA

Case: Molded plastic body over passivated junctions Terminals: Plated leads solderable per MIL-STD-750,

Method 2026

Mounting Position: Any



Dimensions in inches and (millimeters)

MAXIMUM RATINGS AND ELECTRICAL CHARACTERISTICS

Rating at 25°C ambient temp. unless otherwise specified.

Single phase, half sine wave, 60 Hz, resistive or inductive load.

For capacitive load, derate current by 20 %.

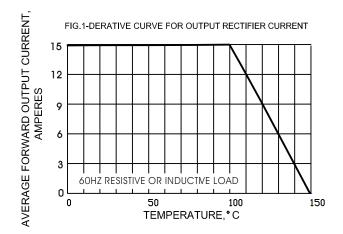
Characteristic	Symbol	GBU 15A	GBU 15B	GBU 15D	GBU 15G	GBU 15J	GBU 15K	GBU 15M	Units
Maximum recurrent peak reverse voltage	V _{RRM}	50	100	200	400	600	800	1000	Volts
Maximum RMS voltage	V _{RMS}	35	70	140	280	420	560	700	Volts
Maximum DC voltage	VDC	50	100	200	400	600	800	1000	Volts
Maximum average forward rectified current atTc=100°C (NOTE 1)	lo	15.0							Amps
Peak forward surge current, 8.3 ms single half sine-wave auperimposed on rated load (JEDEC Methed)	I _{FSM}	240.0							Amps
Maximum instantaneous forward voltage drop per leg at 15.0A (Per leg)	٧ _F	1.1							Volts
Maximum DC reverse current at rated $Ta=25 ^{\circ}C$ DC blocking voltage (Per leg) $Ta=125 ^{\circ}C$	I _R	5.0 500							μΑ
Typical junction (Perleg)(NOTE 2)	CJ	80.0							PF
Typical thermal resistance (Per leg) (NOTE 1)	R th JC	2.2							° C/W
Operating Junction and storage temperature range	TJ, Tstg	-55 to+150							°C

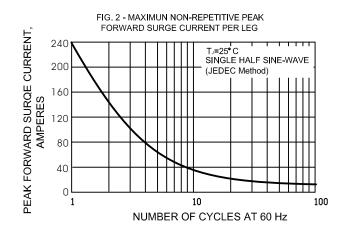
- (1) Device mounted on 100mm x 100mm x 1.6mm Cu plate heatsink
- (2) Measured at 1.0 MHZ and applied reverse of 4.0 Volts
- (3)Recommended mounted position is bolt to down on heatsink with silicone thermal compound for maximum heat transfer with #6 screws
- (4)Units mounted in free air, no heat on P.C.B. 0.5 x 0.5"(12X12mm)copper pads, 0.375"(9.5mm) lead length

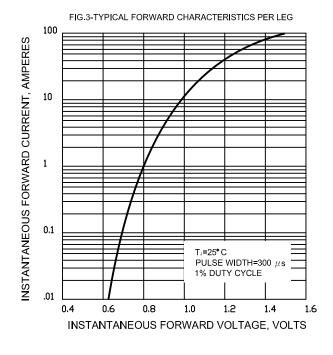


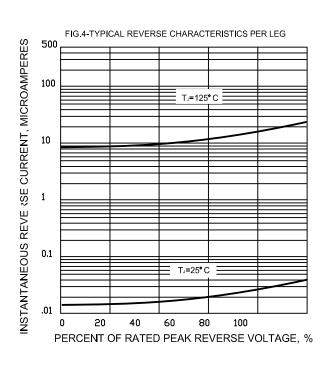
DACO SEMICONDUCTOR CO., LTD. GBU15ATHRU GBU15M

RATINGS AND CHRACTERISTIC CURVES









www.dacosemi.com.tw

- 2 -

Disclaimer

DACO Semiconductor reserve the right to make modifications, enhancements, improvements, corrections or other changes without further notice to this document and any product described herein.

DACO Semiconductor makes no warranty, representation or guarantee regarding the suitability of its products for any particular purpose, nor does DACO Semiconductor assume any liability arising out of the application or use of any product or circuit, and specifically disclaims any and all liability, including without limitation special, consequential or incidental damages.

Purchasers is responsible for its products and applications using DACO Semiconductor products, including compliance with all laws, regulations and safety requirements or standards, regardless of any support or applications information provided by DACO Semiconductor. "Typical" parameters which may be provided in DACO Semiconductor data sheets and/or specifications can and do vary in different applications and actual performance may vary over time. All operating parameters, including "Typicals" must be validated for each customer application by customer's technical experts.

DACO Semiconductor products are not designed, authorized or warranted to be suitable for use in life support, life-critical or safety-critical systems or equipment, nor in applications where failure or malfunction of DACO Semiconductor's product can reasonably be expected to result in personal injury, death or severe property or environmental damage. DACO Semiconductor accept no liability for inclusion and/or use of DACO Semiconductor's products in such equipment or applications and therefore such inclusion and/or use is at the customer's own risk.

Purchasers buy or use DACO Semiconductor products for any such unintended or unauthorized application, Purchasers shall indemnify and hold DACO Semiconductor and its suppliers and distributors harmless against all claims, costs, damages, and expenses, and reasonable attorney fees arising out of, directly or indirectly, any claim of personal injury or death associated with such unintended or unauthorized use, even if such claim alleges that DACO Semiconductor was negligent regarding the design or manufacture of the part.

No part of this publication may be reproduced or transmitted in any form or by any means, electronic or mechanical, including photocopying and recording, or any information storage or retrieval system, or otherwise, without the prior written permission of DACO Semiconductor Co., Ltd.

www.dacosemi.com.tw —

- 3 -

Nov. 2019