KBL601G THRU KBL610G

SINGLE PHASE GLASS PASSIVATED BRIDGE RECTIFIERS

KBL

FEATURES:

- Ideal for printed circuit board
- Reliable low cost construction utilizing molded plastic technique
- High surge current capability

MECHANICAL DATA

Case: Molded plastic

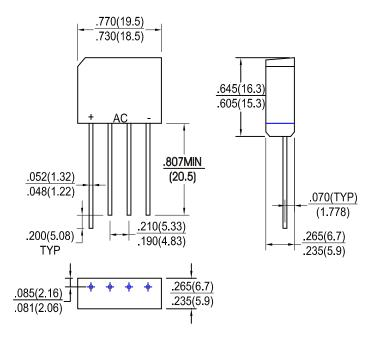
Terminals : Plated terminals, solderable per

MIL-STD-202F, Method 208

Polarity: Ploarity symbols marked on body

Mounting Position : Any Handling Precaution : None

Weight: 5.00 grams or 0.167 ounce per piece



Dimensions in inches and (millimeters)

MAXIMUM RATINGS AND ELECTRICAL CHARACTERISTICS

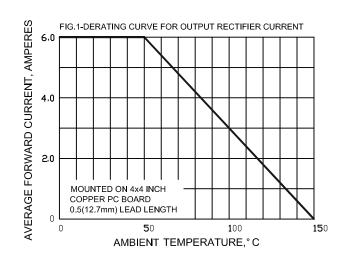
Rating at 25° C ambient temp. unless otherwise specified.

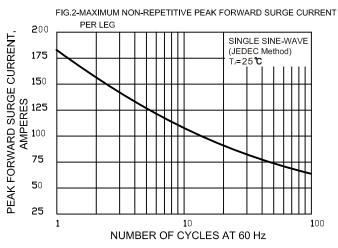
Single phase, half sine wave, 60 Hz, resistive or inductive load.

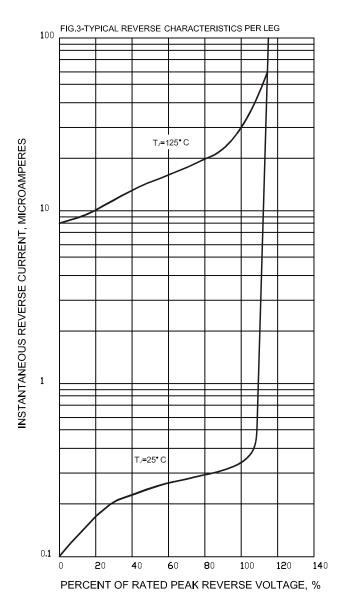
For capacitive load, derate current by 20%.

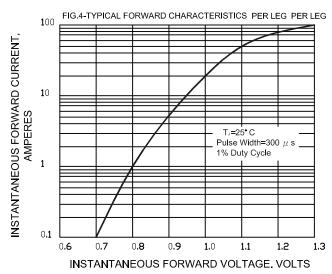
Characteristic	Symbol	KBL 601G	KBL 602G	KBL 603G	KBL 604G	KBL 606G	KBL 608G	KBL 610G	Units
Maximum recurrent peak reverse voltage	Vrrm	50	100	200	400	600	800	1000	Volts
Maximum RMS voltage	VRMS	35	70	140	280	420	560	700	Volts
Maximum DC blocking voltage	VDC	50	100	200	400	600	800	1000	Volts
Maximum average forward rectified current at Ta=50° C	lo	6.0						Amps	
Peak forward surge current single half sine-wave on rated load	IFSM	180						Amps	
Maximum instantaneous forward voltage drop per leg at 6.0 A	VF	1.1						Volts	
Maximum DC reverse current Ta=25° C at rated DC blocking voltage per leg Ta=125° C	lr		5.0 100						
Operating junction and storage temperature range	Tj,Tstg	-55 to +150						°C	

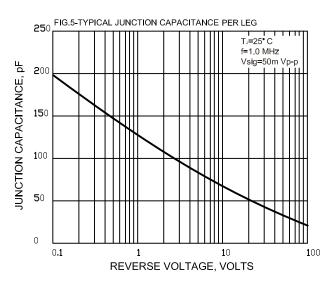
RATINGS AND CHARACTERISTIC CURVES











Disclaimer

DACO Semiconductor reserve the right to make modifications, enhancements, improvements, corrections or other changes without further notice to this document and any product described herein.

DACO Semiconductor makes no warranty, representation or guarantee regarding the suitability of its products for any particular purpose, nor does DACO Semiconductor assume any liability arising out of the application or use of any product or circuit, and specifically disclaims any and all liability, including without limitation special, consequential or incidental damages.

Purchasers is responsible for its products and applications using DACO Semiconductor products, including compliance with all laws, regulations and safety requirements or standards, regardless of any support or applications information provided by DACO Semiconductor. "Typical" parameters which may be provided in DACO Semiconductor data sheets and/or specifications can and do vary in different applications and actual performance may vary over time. All operating parameters, including "Typicals" must be validated for each customer application by customer's technical experts.

DACO Semiconductor products are not designed, authorized or warranted to be suitable for use in life support, life-critical or safety-critical systems or equipment, nor in applications where failure or malfunction of DACO Semiconductor's product can reasonably be expected to result in personal injury, death or severe property or environmental damage. DACO Semiconductor accept no liability for inclusion and/or use of DACO Semiconductor's products in such equipment or applications and therefore such inclusion and/or use is at the customer's own risk.

Purchasers buy or use DACO Semiconductor products for any such unintended or unauthorized application, Purchasers shall indemnify and hold DACO Semiconductor and its suppliers and distributors harmless against all claims, costs, damages, and expenses, and reasonable attorney fees arising out of, directly or indirectly, any claim of personal injury or death associated with such unintended or unauthorized use, even if such claim alleges that DACO Semiconductor was negligent regarding the design or manufacture of the part.

No part of this publication may be reproduced or transmitted in any form or by any means, electronic or mechanical, including photocopying and recording, or any information storage or retrieval system, or otherwise, without the prior written permission of DACO Semiconductor Co., Ltd.