MSRI2X25-080A THRU MSRI2X25-120A

STANDARD RECOVERY DIODE MODULE TYPES

2X25A / 800-1200V

Features

High Surge Capability
Types up to 1200V VRRM
Isolation Type Package
Electrically Isolation base plate
RoHS compliant



Operating Temperature : -55 °C to +175 °C Storage Temperature : -55 °C to +175 °C

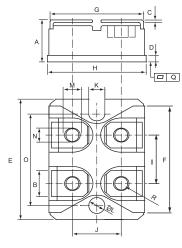
Part Number	Maximum Recurrent Peak Reverse Voltage	Maximum RMS Voltage	Maximum DC Blocking Voltage
MSRI2X25-080A	800V	560V	800V
MSRI2X25-120A	1200V	840V	1200V

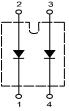
Electrical Characteristics @ 25 °C Unless Otherwise Specified.

Average Forward Current	I F(AV)	25A	Tc=125 ℃
Peak Forward Surge Current	Ігѕм	500A	8.3ms,half sine
Maximum Instantaneous Forward Voltage*	VF	1.2V	 IFM=25A;TJ=25℃
Maximum Instantaneous Reverse Current At Rated DC Blocking Voltage*	lR	25uA 5mA	TJ=25℃ TJ=150℃
Isolation Voltage	Viso	2500V	A.C. 1 minute
Maximum Thermal Resistance Junction To Case	Rθjc	1.30°C/W	
Mounting torque	N-m	1.3	M4 Screw

^{*}Pulse Test: Pulse Width 300 μ sec, Duty < 2%

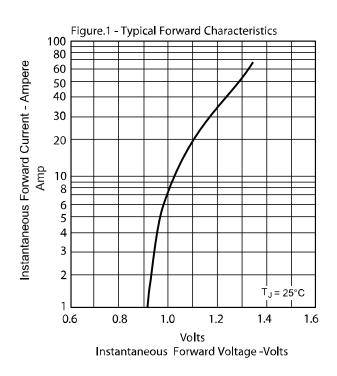


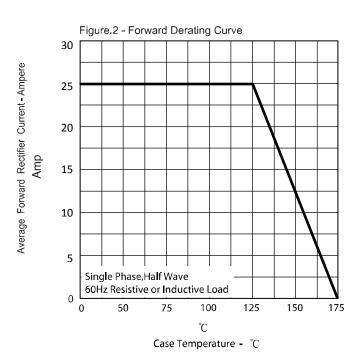


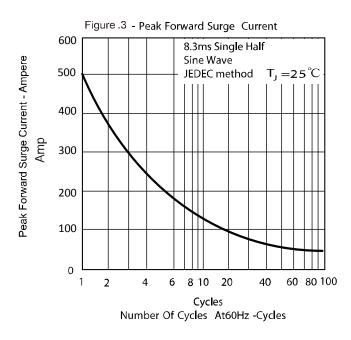


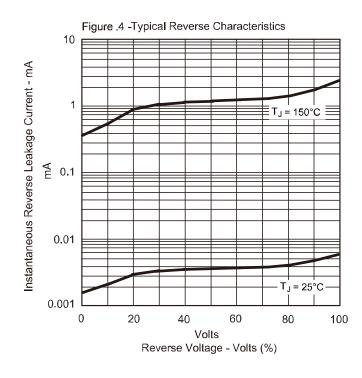
MSRI 2X25 – xxxA

DIMENSIONS						
INCHES		MM				
MIN	MAX	MIN	MAX			
0.460	0.483	11.68	12.28			
0.307	0.323	7.80	8.20			
0.030	0.033	0.75	0.85			
0.071	0.081	1.80	2.05			
1.488	1.504	37.80	38.20			
1.248	1.260	31.70	32.00			
0.917	0.957	23.30	24.30			
0.996	1.008	25.30	25.60			
0.579	0.602	14.70	15.30			
0.492	0.516	12.50	13.10			
0.161	0.169	4.10	4.30			
0.161	0.169	4.10	4.30			
0.181	0.197	4.60	5.00			
0.165	0.181	4.20	4.60			
1.181	1.197	30.00	30.40			
-0.002	0.004	-0.05	0.10			
M4*8						
	MIN 0.460 0.307 0.030 0.071 1.488 1.248 0.917 0.996 0.579 0.492 0.161 0.161 0.181 0.165 1.181	INCHES MIN MAX 0.460 0.483 0.307 0.323 0.033 0.071 0.081 1.488 1.504 1.248 1.260 0.917 0.996 1.008 0.579 0.602 0.492 0.516 0.161 0.169 0.161 0.169 0.181 0.197 0.165 0.181 1.181 1.197 -0.002 0.004	NCHES MIN MAX MIN 0.460 0.483 11.68 0.307 0.323 7.80 0.033 0.75 0.071 0.081 1.80 1.488 1.504 37.80 1.248 1.260 31.70 0.917 0.957 23.30 0.579 0.602 14.70 0.492 0.516 12.50 0.161 0.169 4.10 0.161 0.169 4.10 0.181 0.197 4.60 0.165 0.181 4.20 1.181 1.197 30.00 -0.002 0.004 -0.05			









Feb. 2021

MSRI2X25-080A THRU MSRI2X25-120A

Disclaimer

DACO Semiconductor reserve the right to make modifications, enhancements, improvements, corrections or other changes without further notice to this document and any product described herein.

DACO Semiconductor makes no warranty, representation or guarantee regarding the suitability of its products for any particular purpose, nor does DACO Semiconductor assume any liability arising out of the application or use of any product or circuit, and specifically disclaims any and all liability, including without limitation special, consequential or incidental damages.

Purchasers is responsible for its products and applications using DACO Semiconductor products, including compliance with all laws, regulations and safety requirements or standards, regardless of any support or applications information provided by DACO Semiconductor. "Typical" parameters which may be provided in DACO Semiconductor data sheets and/or specifications can and do vary in different applications and actual performance may vary over time. All operating parameters, including "Typicals" must be validated for each customer application by customer's technical experts.

DACO Semiconductor products are not designed, authorized or warranted to be suitable for use in life support, life-critical or safety-critical systems or equipment, nor in applications where failure or malfunction of DACO Semiconductor's product can reasonably be expected to result in personal injury, death or severe property or environmental damage. DACO Semiconductor accept no liability for inclusion and/or use of DACO Semiconductor's products in such equipment or applications and therefore such inclusion and/or use is at the customer's own risk.

Purchasers buy or use DACO Semiconductor products for any such unintended or unauthorized application, Purchasers shall indemnify and hold DACO Semiconductor and its suppliers and distributors harmless against all claims, costs, damages, and expenses, and reasonable attorney fees arising out of, directly or indirectly, any claim of personal injury or death associated with such unintended or unauthorized use, even if such claim alleges that DACO Semiconductor was negligent regarding the design or manufacture of the part.

No part of this publication may be reproduced or transmitted in any form or by any means, electronic or mechanical, including photocopying and recording, or any information storage or retrieval system, or otherwise, without the prior written permission of DACO Semiconductor Co., Ltd.