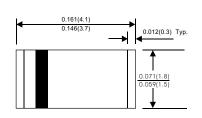
# BACO SEMICONDUCTOR CO., LTD.

MS220 THRU MS2100

**CHIP SCHOTTKY BARRIER DIODES** 

### FEATURES:

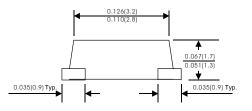
- Plastic package has Underwriters Laboratory Flammability Classification 94V-0 Utilizing Flame Retardant Epoxy Molding Compound
- For surface mounted applicatons
- Exceeds environmental standards of ML-S-19500 / 228
- Low leakage current



MINI SMA / SOD-123

#### MECHANICAL DATA

Case: Molded plastic, JEDEC SOD-123 / MINI SMA Terminals: Solder Plated,s solderable per MIL-STD-750, Method 2026 Polarity : Any Mounting Position: Any Weight:0.04g



Dimensions in inches and (millimeters)

## MAXIMUM RATINGS AND ELECTRICAL CHARACTERISTICS

Rating at 25°C ambient temp. unless otherwise specified. Single phase, half sine wave, 60 Hz, resistive or inductive load. For capacitive load, derate current by 20 %.

Characteristic	Symbol	MS 220	MS 230	MS 240	MS 250	MS 260	MS 280	MS 2100	Units
	Marking	22	23	24	25	26	28	210or 20	
Maximum recurrent peak reverse voltage	VRRM	20	30	40	50	60	80	100	Volts
Maximum RMS voltage	VRMS	14	21	28	35	42	56	70	Volts
Maximum DC voltage	VDC	50	30	40	50	60	80	100	Volts
Maximum average forward rectified current at See Fig. 1	l(AV)	2.0							Amps
Peak forward surge current, 8.3ms single half sine-wave auperimposed on rated load(JEDEC Methed)	I FSM	50							Amps
Maximum instantaneous forward voltage drop per leg at 2.0A (NOTE 2)	۷ <sub>F</sub>	0.55			0.70		0.85		Volts
Maximum Instantaneous reverse current at rated DC blocking $Ta=25^{\circ}$ $Ta=125^{\circ}$ voltage (NOTE 2) $Ta=125^{\circ}$	۱ <sub>R</sub>	0.5 10							m A
Typical junction (NOTE 1)	CJ	160							PF
Typical thermal resistance from junction to ambient	Rth JA	85							ſŴ
Operating temperature range	Tj	-55 to+125 -55 to+150					°C		
storage temperature range	Tstg	-55 to+150							°C

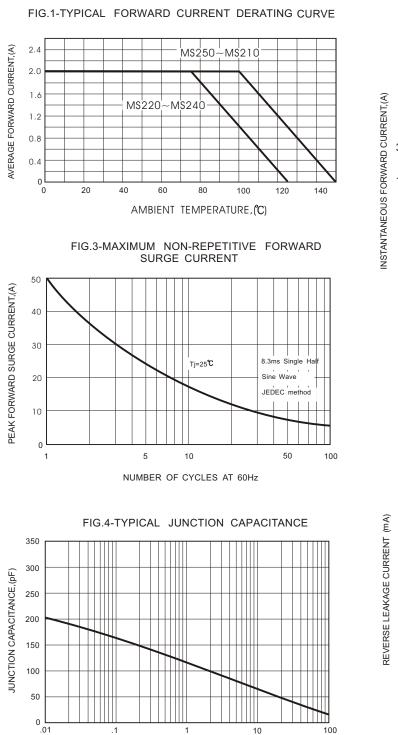
NOTES:

(1) Measured at 1.0 MHZ and applied reverse of 4.0 Volts

(2)Pulse test: 300 us pulse width, 1% duty cycle



#### RATING AND CHRACTERISTIC CURVES



REVERSE VOLTAGE,(V)

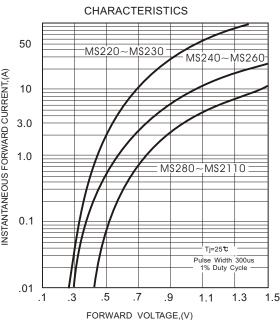
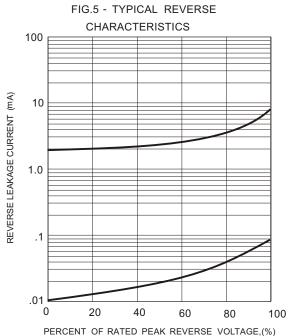


FIG.2-TYPICAL FORWARD



www.dacosemi.com.tw -2-

# MS220 THRU MS2100

# Disclaimer

DACO SEMICONDUCTOR CO., LTD.

DACO Semiconductor reserve the right to make modifications, enhancements, improvements, corrections or other changes without further notice to this document and any product described herein.

DACO Semiconductor makes no warranty, representation or guarantee regarding the suitability of its products for any particular purpose, nor does DACO Semiconductor assume any liability arising out of the application or use of any product or circuit, and specifically disclaims any and all liability, including without limitation special, consequential or incidental damages.

Purchasers is responsible for its products and applications using DACO Semiconductor products, including compliance with all laws, regulations and safety requirements or standards, regardless of any support or applications information provided by DACO Semiconductor. "Typical" parameters which may be provided in DACO Semiconductor data sheets and/or specifications can and do vary in different applications and actual performance may vary over time. All operating parameters, including "Typicals" must be validated for each customer application by customer's technical experts.

DACO Semiconductor products are not designed, authorized or warranted to be suitable for use in life support, life-critical or safety-critical systems or equipment, nor in applications where failure or malfunction of DACO Semiconductor's product can reasonably be expected to result in personal injury, death or severe property or environmental damage. DACO Semiconductor accept no liability for inclusion and/or use of DACO Semiconductor's products in such equipment or applications and therefore such inclusion and/or use is at the customer's own risk.

Purchasers buy or use DACO Semiconductor products for any such unintended or unauthorized application, Purchasers shall indemnify and hold DACO Semiconductor and its suppliers and distributors harmless against all claims, costs, damages, and expenses, and reasonable attorney fees arising out of, directly or indirectly, any claim of personal injury or death associated with such unintended or unauthorized use, even if such claim alleges that DACO Semiconductor was negligent regarding the design or manufacture of the part.

No part of this publication may be reproduced or transmitted in any form or by any means, electronic or mechanical, including photocopying and recording, or any information storage or retrieval system, or otherwise, without the prior written permission of DACO Semiconductor Co., Ltd.