BACO SEMICONDUCTOR CO., LTD.

BAT42 THRU BAT43

SCHOTTKY DIODES

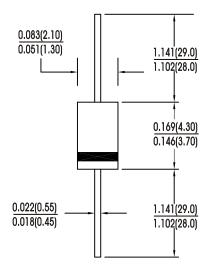
DO-35

FEATURES:

- Low Forward Voltage drop
- Fast general purpose applications
- These diodes feature very low trun-on voltage and switting. These devices are protected by a PN Junction guard ring against excessive voltage, such as electrostatic discharges.
- These diodes are also available in the SOD-123 case with the type designation BAT42W to BAT43W

MECHANICAL DATA

Case : DO-35 Glass case Polarity : Cathode band Leads : Solderable per MIL-STD-202, Method 208 Weight : 0.13 grams



Dimensions in inches and (millimeters)

MAXIMUM RATINGS AND ELECTRICAL CHARACTERISTICS

Rating at 25° C ambient temperature unless otherwise specified. Single phase half wave, 60 Hz resistive or inductive load. For capacitive load. derate current by 20%.

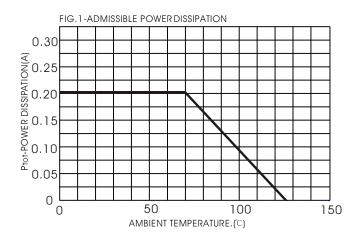
Characteristic	Symbol	BAT42	BAT43	Units
Maximum recurrent peak reverse voltage	V _{RRM}	30	30	Volts
Forward continuous current at $T_a=25^{\circ}C$	IF	0.2 ¹⁾		Amps
Surge forward current at tp < 10ms.Tamb = 25 $^\circ\!\!\mathrm{C}$	I _{FSM}	4 ¹⁾		Amps
Power dissipation at Tamb= $25^{\circ}C$	Ptot	200 ¹		mW
Minxmum Reverse breakdown tested at IBR = 100u	4 V _{(BR)R}	30		Volts
$\begin{array}{c} \text{Both Typts } \text{IF} = 200\text{ MA}\\ \text{Maximum instantaneous}\\ \text{forward voltage}\\ \text{IF} = 50\text{ mA}\\ \text{IF} = 2\text{ mA}\\ \text{IF} = 15\text{ mA}\\ \end{array}$	V _F	1 0.40 0.65	.0 0.33 0.45	Volts
Maximum leakage current $Ta=25\%$ at VR=25V $Ta=100\%$	·	0.5 100		μA
Total capacitance at $V_R = 1V, f = 1MHZ$	Ctot	7		P _F
Maximum reverse recovery time from $IF = IR = 0.01A$, $IRR = 1mA$, $RL = 100$	T _{RR}	5.0		nS
Ambient operating temperature range	Tamb	-65to+125		°C
Storage temperature range	Tstg	-65to+150		°C

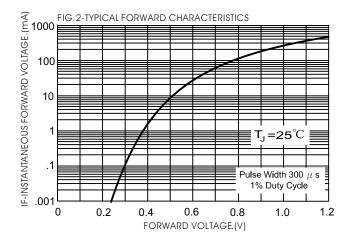
NOTES:

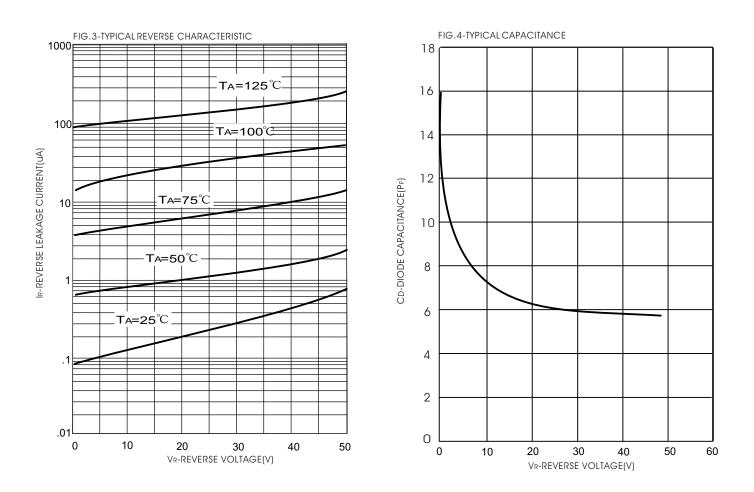
(1) Valid provided that leads at a distance of 4mm from the case are kept at ambient temperature



RATINGS AND CHARACTERISTIC CURVES









Disclaimer

DACO Semiconductor reserve the right to make modifications, enhancements, improvements, corrections or other changes without further notice to this document and any product described herein.

DACO Semiconductor makes no warranty, representation or guarantee regarding the suitability of its products for any particular purpose, nor does DACO Semiconductor assume any liability arising out of the application or use of any product or circuit, and specifically disclaims any and all liability, including without limitation special, consequential or incidental damages.

Purchasers is responsible for its products and applications using DACO Semiconductor products, including compliance with all laws, regulations and safety requirements or standards, regardless of any support or applications information provided by DACO Semiconductor. "Typical" parameters which may be provided in DACO Semiconductor data sheets and/or specifications can and do vary in different applications and actual performance may vary over time. All operating parameters, including "Typicals" must be validated for each customer application by customer's technical experts.

DACO Semiconductor products are not designed, authorized or warranted to be suitable for use in life support, life-critical or safety-critical systems or equipment, nor in applications where failure or malfunction of DACO Semiconductor's product can reasonably be expected to result in personal injury, death or severe property or environmental damage. DACO Semiconductor accept no liability for inclusion and/or use of DACO Semiconductor's products in such equipment or applications and therefore such inclusion and/or use is at the customer's own risk.

Purchasers buy or use DACO Semiconductor products for any such unintended or unauthorized application, Purchasers shall indemnify and hold DACO Semiconductor and its suppliers and distributors harmless against all claims, costs, damages, and expenses, and reasonable attorney fees arising out of, directly or indirectly, any claim of personal injury or death associated with such unintended or unauthorized use, even if such claim alleges that DACO Semiconductor was negligent regarding the design or manufacture of the part.

No part of this publication may be reproduced or transmitted in any form or by any means, electronic or mechanical, including photocopying and recording, or any information storage or retrieval system, or otherwise, without the prior written permission of DACO Semiconductor Co., Ltd.